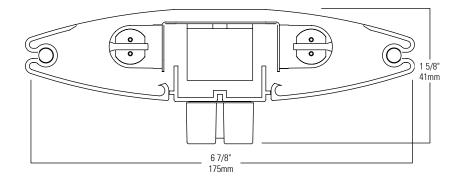



Page 1 of 2

## Portable Ambient



## **Ordering Information**



## Features

Housing end: Die-cast aluminum, welded to the housing.

Finish: Powder coat baked enamel. Standard colors: white or aluminum.


Shielding: Extruded opal lens.

Lamp: 2x39 watt T5H0 lamps (included).

**Ballast:** Electronic and meets ANSI starting, end of life protection, THD and sound rating specifications.

Switching: On/off switch on stem. Optional cord switch available.

Wiring: 3-wire cord with grounded low profile plug. Minimum length 9 feet. Listing: UL/cUL listed.



Lightolier a Genlyte company www.lightolier.com 631 Airport Road, Fall River, MA 02720 • (508) 679-8131 • Fax (508) 674-4710 We reserve the right to change details of design, materials and finish. © 2007 Genlyte Group LLC • A0107



# Page 2 of 2

### **Candlepower Curve**

#### 081 0/1 091 091 091 091 **Report No:** ITL54683.IES.MOD Catalog No: F7623715xxx Lamps: 2-F39T5/H0 Lumens: 475 3500 each Efficiency: 950 95.7% 1425 10 20 30 1900 ò

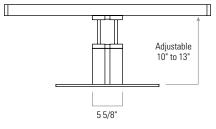
	ç	% Effe	ctive (	Ceiling	Cavit	y Refle	ctanc	е	
	80			70		50			
	% Wall Reflectance								
	50	30	10	50	30	10	50	30	
0	81	81	81	73	73	73	58	58	
1	70	67	64	63	60	58	50	48	
2	61	56	52	55	51	47	44	41	
3	53	48	43	48	43	39	38	35	
4	47	41	36	43	37	33	34	30	
5	42	36	31	38	32	28	30	26	
6	37	31	27	34	28	24	27	23	
7	34	28	23	30	25	21	24	20	
8	30	24	20	28	22	19	22	18	
9	28	22	18	25	20	17	20	16	
10	25	20	16	23	18	15	19	15	
				Text	Here				

e . . . . . . . ....

# Task Lighting **F7600**

## Portable Ambient

Zone	Zonal Lumen Summary Zone Lumens % Barelamp							
0-90	2100	30.0	31.4					
90-180	4597	65.7	68.6					
0-180	6697	95.7	100.0					



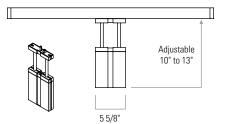
8

8

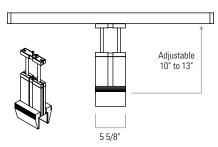
2

0'n

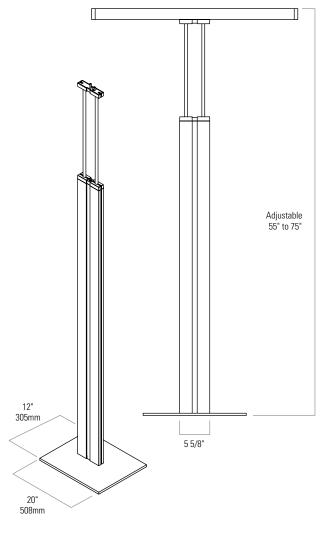
**Binder Bin Mount** Weighted Base Weighted base allows fixture to sit atop shelves or overhead cabinets. Not recommended for use in seismic areas.



Panel Mount (Bolt-On) Bolts to the top of furniture systems or short walls. A small steel bracket is bolted though the top cap. The stem assembly slides onto this bracket and is held in place with hidden set screws.



Expandable Bracket This adjustable bracket clamps onto furniture systems ranging from 2" to 4" thick.



### **Floor Stand**

## Job Information

Type:

Lightolier a Genlyte company

www.lightolier.com

631 Airport Road, Fall River, MA 02720 • (508) 679-8131 • Fax (508) 674-4710 We reserve the right to change details of design, materials and finish. © 2007 Genlyte Group LLC • A0107